Project Controls

The art of predicting project completion. A good baseline schedule is not enough.

Patrick Weaver PGCS 2016

mossie

Outline

- The limitations of CPM
- The GAO Schedule Assessment Guide
- Building a GAO compliant schedule
- Managing the P80 time contingency.
- Dealing with actual progress & productivity.
- Monitoring 'float burn'
- Dealing with other CPM limitations.
- The predictive value of Earned Schedule.
- · Dealing with troubled projects,
 - 'Tiger teams' and SCRAM.



Predicting the future is impossible

- Every estimate is wrong!
 - Some are more accurate than others
- No one knows 'how wrong'
 - Until after the work is completed
- But how many contracts require an 'uncertainty assessment' and contingencies?

Managing Delay



Predicting the future is impossible

- Risk events:
 - Known knowns in the PMP
 - Unknown knowns errors in the PMP
 - Known unknowns in the risk register
 - Knowable unknowns learn!
 - Unknown unknowns (and Black Swans)
 - Resilience and reserves




Dealing with uncertainty

- · The objective is to achieve an acceptable probability of completion
- · But standard CPM fails to consider:
 - Variability in estimates
 - Identified risk events
 - Other uncertainties
 - The actual performance of the work



Schedule Assessment Guide

- USA Government **Assessment Office**
- Published Dec 2015
- 10 'best practices'
- Focus on usefulness of schedule to drive results







 Capturing all activities. The schedule should reflect all activities as defined in the program's work breakdown structure (WBS), which defines in detail the work necessary to accomplish a project's objectives, including activities both the owner and the contractors are to perform.

mossic

Best Practice #2

 Sequencing all activities. The schedule should be planned so that critical program dates can be met. To do this, activities must be logically sequenced and correctly linked. Date constraints and lags should be minimized and justified.



Assigning resources to all activities.
 The schedule should reflect the resources (labor, materials, travel, facilities, equipment, and the like)

facilities, equipment, and the like)
needed to do the work, whether they will
be available when needed, and any
constraints on funding or time.

mossic

Best Practice #4

 Establishing the duration of all activities. The schedule should realistically reflect how long each activity will take, based on the same information used for cost estimating. Durations should be reasonably short. Schedules may contain planning and summary planning packages.

mossie



- Verifying that the schedule can be traced horizontally and vertically.
 - Horizontally traceable, "hand-offs" between schedules or phases.
 - Vertically traceable; lower-level schedules are clearly consistent with upper-level schedules

mossie

Best Practice #6

 Confirming that the critical path is valid. The schedule should identify a sensible critical path.



 Ensuring reasonable total float. The schedule should identify a reasonable amount of total float to allow resilience and flexibility. However, unreasonably high total float on an activity or path may indicate that schedule logic is missing or invalid.

mosafe

Best Practice #8

Conducting a schedule risk analysis.
 Using a statistical simulation to predict the level of confidence in meeting a program's completion date; to determine the contingency needed for a level of confidence; and to identify high-priority risks. Include the results of the schedule risk analysis in the baseline schedule.

mossic



 Updating the schedule using actual progress and logic. Progress updates and logic provide a realistic forecast of start and completion dates for program activities. Maintaining the integrity of the schedule logic is necessary to reflect the true status of the program.


mossic

Best Practice #10

 Maintaining a baseline schedule. The baseline schedule is subjected to a configuration management control process. Program performance is measured, monitored, and reported against the baseline schedule.



Schedule Assessment Guide



- 1. A competent schedule
 - Technical
 - Practical
- 2. Fully resourced
- 3. Including adequate contingencies for risk



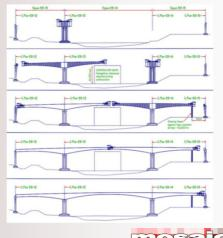
Stakeholder Involvement

- Useful schedules are only useful if they are used Stakeholders wont use someone else's schedule
- Key engagement points:
 - Strategy and methods
 Planning -v- Scheduling
 - Resource and duration estimating
 - Monitoring and controlling



Stakeholder Involvement

- Setting the right project strategy is the key
 - Waterfall -v- Agile
 - Contracting approaches
 - Method statements





Schedule Format

- · Things to consider:
 - Dynamic schedules (fully linked)
 - Schedule Levels (manage size & complexity)
 - Presentation (target your audience)
 - Output layouts
 - · Coding to allow data extraction & focus
 - KISS!
- Most people do not understand schedule diagrams (but they won't tell you)

mossic





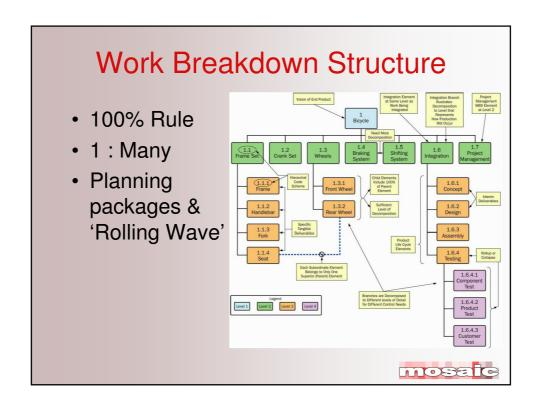




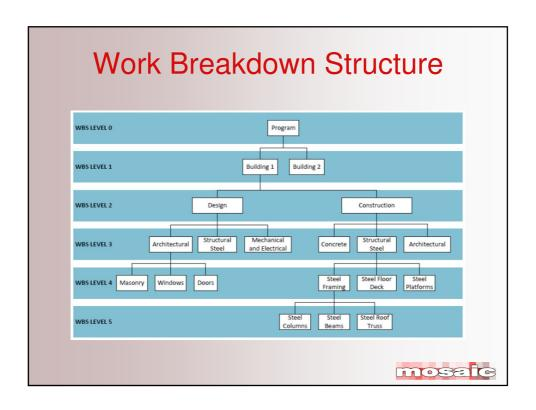
Software

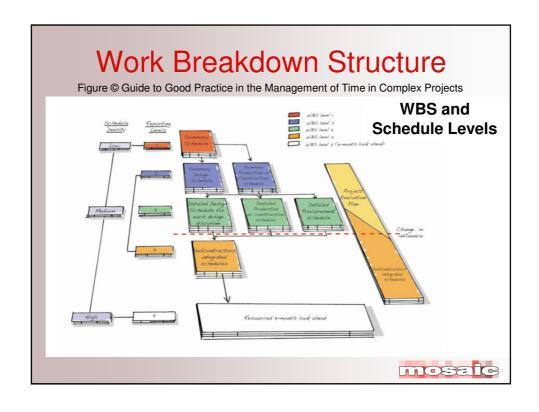
- Take your pick!
- Good software will
 - Allow 2 links between tasks
 - Automatically reschedule incomplete work
 - Allow scheduler to control
 - Retain or ignore sequence on partially complete activities
 - · Contiguous / non-contiguous working
 - Correctly allocate calendars to links
 - Manage resource allocation & levelling







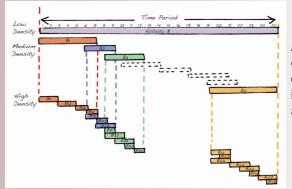






Schedule Density

Figures © Guide to Good Practice in the Management of Time in Complex Projects

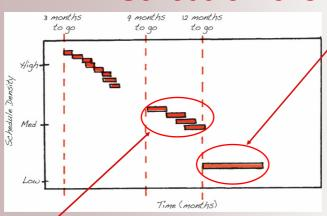


Activities are progressively expanded to greater levels of 'density' as more information becomes available

Unless the work is designed in its entirety and all subcontractors and specialists appointed before any work commences, it is impossible to plan the work in its entirety, in detail at the beginning of a project.



Schedule Density



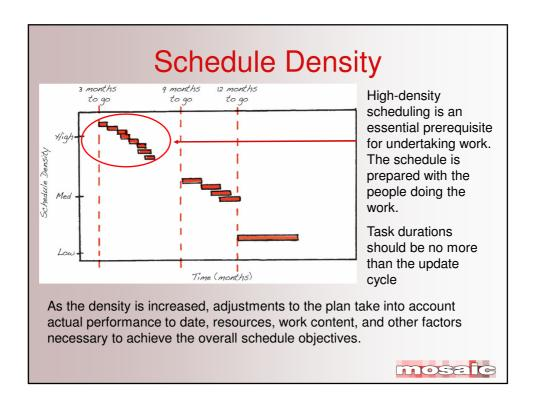
Low-density is appropriate for work, which is intended to take place 12 months, or more in the future.

Tasks may be several months in duration

Medium density is appropriate for work, which is intended to take place between 3 and 9 months after the schedule date. At this stage the work should be designed in sufficient detail to be allocated to contractors, or subcontractors. Task durations should not exceed 2 months.







Activity Definition

Activities should be:

- The responsibility of a single person or organisation.
- Not be too detailed. They describe the work to be done, not how to do the work
- Not too big. As a rule of thumb double the reporting period = maximum duration





Activity Definition

- · Do not artificially break up activities;
- Capable of being worked on continuously from start to finish
- The completion of an activity should be obvious
- The scope of the work involved unambiguous.

mossie

Activity Definition

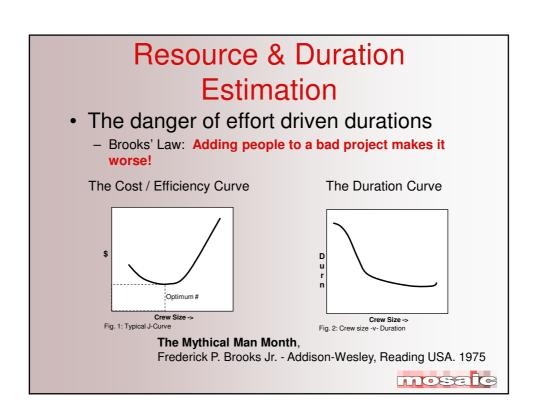
- Milestones are zero duration events that signify the start or end of something significant
 - Or an external constraint or deliverable
 - Milestones do not consume resources but may signify a payment point
- Every schedule should have a start and a finish milestone.



Resource & Duration Estimation

- The work involved in an activity is the constant
 - Resource availability and capability affect the duration
 - The required duration affects the resources needed

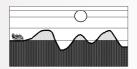
mossie





Resource Analysis

- Adjust demand profiles on tasks
 - Modify distribution curves
 - Extend duration of non critical tasks to lower demand




- Review schedule for inappropriate logic
- Negotiate for required levels of resources (to achieve Time Analysis)
- Agree actual resource allocation

mosafe

Resource Analysis

Resource Levelling:



The application of rules to smooth out resource demand. Rules may be simple – *'allocate scarce resource to critical activities first'* or they may be complex decision tables

More sophisticated tools use optimisation based on multiple passes through the network

mossie



Dealing with uncertainty

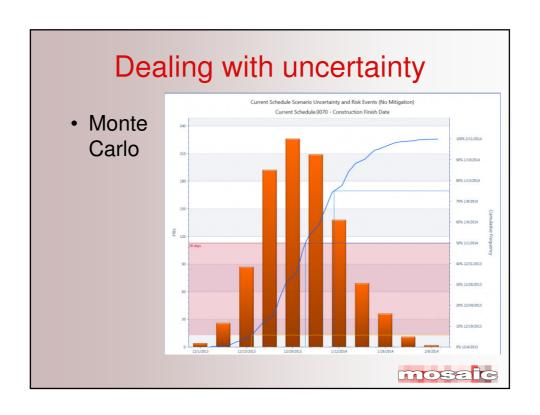
- Modelling uncertainty requires a schedule but the schedule needs to accommodate uncertainty!
- Build the initial resource levelled schedule to complete in 80% of the contract period
- Then model risk and contingency
- Then make the fine adjustments

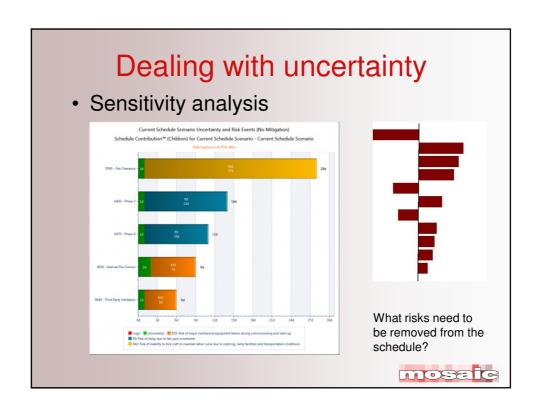
mossic

Dealing with uncertainty

- What-if analysis
 - Changes the schedule to test various options
 - The best option is used as the basis for other processes
 - Used for both schedule compression and risk reduction
 - Requires imagination and skill









Problems with 'crashing' schedules

 Brooke's Law: Throwing more people at a bad project makes it worse!
The Mythical Man-Month - 1975

- More resources need:
 - More workspace
 - More coordination and communication
- Additional resources increase costs and put more stress on management

mosale

Problems with 'fast tracking' schedules

- Fast tracking = overlapping phases of work that are normally done sequentially
- Increases risk:
 - Risk of rework / handover / freezes
 - More people involved on the work
 - Introduces merge bias (parallel working)
- Requires significantly more management



Stakeholder Approval

- Baseline the schedule
 - Buy-in from project team
 - Supplier / subcontractor agreement
 - Sponsor approval
 - Client approval
- Then set the baseline!

mossie

Set Baselines

- Project baselines represent the original commitments that should be honoured
 - May be included in the Contract at an appropriate level of detail
- Project baselines include:
 - Scope (the work to be achieved)
 - Cost (the contract price)
 - Time (the Low Density schedule)
- · These are integrated and interdependent

mossic



Set Baselines

- Baselines are essential to understand variance!
 - Change from the original plan
 - Change in the recent past
- But the baseline is wrong!
 - It is a model of what might have happened
 - It was based on what is now 'out of date' information and assumptions

mossie

Set Baselines

- Baselines are valuable:
 - They indicate the expectation of the parties
 - They provide a framework for time management going 'forward'
- Assessing the variance between the baseline and actual performance provides an indication to the degree of error in the future part of the schedule!



Set Baselines

- Rolling Wave Planning
 - Defined work packages are scheduled in detail (near term)
 - Planning packages are scheduled at a summary level for detailing later (long term / future)
 - Agreed process for updating baselines required

mossie

Baseline review

- Schedule quality maters
- Use automated tools
 - Acumen Fuse
 - Schedule Analyzer
 - Schedule Inspector
- Use defined criteria
 - DCMA 14 Points
 - GAO Schedule Assessment Guide



Schedule Quality Assessment

- Two parts of any assessment
 - Technical correctness (use the tools)
 - Relevance & usefulness (common sense)
- Don't schedule in detail what you don't know
 - Proper 'rolling wave' + risk management
- Require expertise at all levels
 - Subcontractor, contractor and client
 - Certifications can help



Schedule Quality Assessment

- Wide range of tests
 - DCMA 14 point assessment, etc
- Effective tools
- Technically correct schedules correlate to good project outcomes



Image: Acumen Fuse

http://www.mosaicprojects.com.au/Planning.html#Conformance



Communicate Schedules

- Develop your communication plan
 - This is more than just reporting!
- Implement the plan
- Monitor its effectiveness

mossie

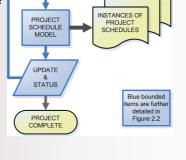
Maintaining the commitment

- · All schedules are wrong!
- The key to successful delivery is routinely updating the schedule to:
 - Identify progress to date
 - Develop a realistic forward plan
 - Understand trends and variances
 - Implement preventative and corrective actions to achieve the target completion



Asses Impact of Progress

- Establish a baseline
 - At the development stage
 - As part of a re-baseline
- Record actual progress
- Reschedule from 'data date' (or Time Now)
- Edit for accuracy
 - No tool accurately manages all of the issues around partially complete tasks



mosale

Actual Progress data required

- · Actual start date of tasks
- Actual finish date of tasks
- How long to finish 'in progress' tasks
- Possible additional information
 - Percent complete
 - Actual resource utilisation
 - Costs incurred
 - Problems / issues / road blocks

mossic



Monitoring and control

- The key questions to ask to identify delay
- Current variance? For each variance
 - Cause?
 - Trend?
 - Mitigation options / corrective actions?
- Emerging issues and 'road blocks'
 - Preventative actions?

mossie

Monitoring and control

- Percent complete is not the question!
 - Historical view only
- How long to finish the activity defines the variance
 - With reasons for the time
- Information required from the 'coal face'
 - First line supervisors Not managers
- Careful observation helps: health checks



Statusing the Schedule

- Move incomplete work to 'the future' and adjust logic to maintain relevance
- Compare actual progress with baseline
 - Report variances on current tasks
 - Report variances on major milestones
- Prepare status reports for management review - 'where we are now'
- Recommendations / scenarios help!



Updating the Schedule

- Seek management <u>action</u> to 'lock in' progress gains and to mitigate schedule slippages
- Edit schedule to incorporate authorised changes
 - Build the agreed actions into schedule to keep it relevant
- Agree and distribute the 'update'

mossie



Schedule compression

- What-if changing the schedule to test various alternatives
- Crashing maximum compression for the minimum additional cost
- Fast tracking overlapping tasks that would normally be done sequentially

mossic

Resource Usage & Forecasts

- Your resources are working at 110%
- They will not suddenly do more next week!
- Make sure the planned work is capable of being achieved by the current team
- Allow time and schedule actions to increase numbers or capabilities
 - This won't happen by accident

mossic



Limitations of CPM as a predictive tool

- CPM assumes all future activities will proceed exactly as planned
- · CPM ignores:
 - Current productivity rates
 - Trends to date / 'float burn'
 - Future risks and uncertainties
- This is good for motivating a workforce
- A disaster for predicting outcomes!

mossie

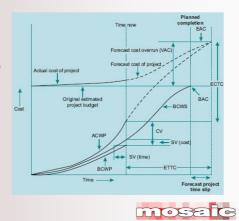
Forecasts at Completion

- CPM default assumes all future work will occur as planned – this is wildly optimistic!
- Current trends are the best indicator of future performance
- · This can be assessed manually
- Earned Schedule is more accurate



Earned Schedule and Earned Value

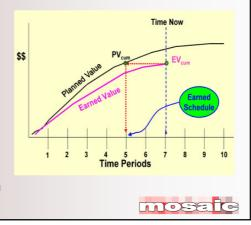
- Earned Value proves the best predictor of future outcomes is past performance
 - But only works for costs
- EV predictions are based on scaling past performance



Earned Schedule and Earned Value

- Earned Schedule uses EV data to predict time outcomes
- Provides a 'best case' prediction
- Eliminates most of the CPM errors
- Does not include future risk

http://www.earnedschedule.com





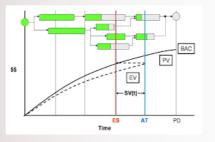
Don't shoot the messenger

- Allowing 'bad news' to be discussed
 - You cant fix an unknown problem!
- Use problem solving where appropriate
 - Many issues are not 'problems'
- Make sensible decisions to fix the problem not the symptom
 - Cost overruns are always a symptom!
 - Understand the decision framework

mossic

Proactive identification

- · Early warning indicators:
 - 90% syndrome
 - Schedule adherence (the 'P-Factor)
 - Inability to predict time to finish activities





Proactive identification

- Float burn
 - Plot the cumulative days of float remaining in the schedule using the baseline schedule
 - Calculate the cumulative days of float remaining after each update
 - Plot the remaining float against the planned float (cumulative)
- Shows if sufficient non-critical work is being achieved

mosaic

Proactive identification

- Soft issues are more important
 - Error rate / accident rate
 - Staff turnover / sickies
 - Lack of role definition / leadership
 - Lack of team commitment 'them & us'
 - Lack of transparency
 - Watermelon reports
- · Fixing low moral is a major problem

mosefe



Work won't change simply by demanding 'better outcomes'

- Current performance is the best indicator of future performance unless something significant changes!
- Poor management is usually a key factor
- You need to support and improve management capabilities first
- Then deploy the additional resources to accelerate the work

mosaic

Developing a workable recovery plan

- Get real and accept the problems as-is
 - Delusional thinking will not help!
 - Deal with all of the risks
- Develop a realistic and agreed schedule based on current capabilities
- Allow time (months) to increase capabilities and plan the necessary actions with care

mosele



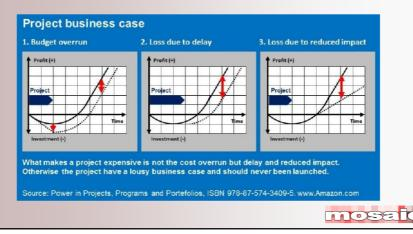
Developing a workable recovery plan

- Costs are an outcome not an input!
 - Cost overruns are the least detrimental aspect of a failing project
- · Costs can only be reduced by
 - Buying more cheaply
 - Using resources more effectively (schedule)
- You need the people you are paying to collaborate in the solution



Developing a workable recovery plan

 99% of attempts to 'cut costs' will make the situation worse





Developing a workable recovery plan

- Recognise the new level of risk and plan accordingly
 - Contingencies and reserves are essential
- Ensure ownership and buy-in from all of the resource suppliers
- Assign specific and measureable responsibilities for actions
- Prioritise goals focus on what matters

mosaic

Developing a workable recovery plan

- Add new capability before removing underperforming resources
- Recognise 'good resources' are never cheap (but may be cost effective)
- Don't expect the people currently 'fire fighting' to also have time to work on the recovery plan – you need additional capabilities (short term)



Implementing the recovery plan

- · Baseline the recovery plan
- Communicate the plan effectively to all involved
- Taylor information to people's needs
- Be open and transparent to maintain buy-in
- This is a social process focus on building the 'team'



The SCRAM approach

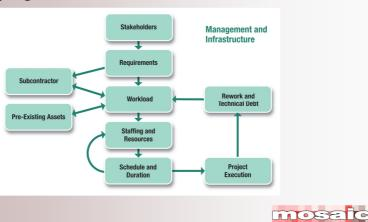
 Schedule Compliance Risk Assessment Methodology (SCRAM)





The SCRAM approach

 Root Cause Analysis of Schedule Slippage Model



Closing remarks

- Don't just knock out a schedule to win the bid (or get paid)
 - You may have to live with it
- Set up proper control systems and procedures before you need them!
 - It is too late when you are in trouble
- Don't add scheduling and cost control to the project managers' burden
 - These are specialist functions



Closing remarks

- Don't shoot the messenger
 - Accurate information is vital
- Don't arbitrarily slash budgets without proper analysis
 - "There is no situation where you can't make things worse"
 Astronaut Robert Led Curbeam, Jr.
- Don't wait until the end of the project to prepare claims or defence evidence

mosafe

Thank You!

- For more resources and papers see: https://mosaicprojects.com.au/PMKI.php
- · My contact details:

– Email: <u>patw@mosaicprojects.com.au</u>

- Tel: (03) 9696 8684

mossic



Project Controls – PGCS 2016



